

COMMITTED TO CREATING SUSTAINABLE VALUE

Corporate Presentation May 2024

TSX-V: **ATY** | OTCQX: **ATCMF** aticomining.com



CAUTIONARY NOTES AND QP



Certain statements in this presentation constitute forward-looking statements and as such are based on an assumed set of economic conditions and courses of action. These include estimates of future production levels, expectations regarding mine production costs, expected trends in mineral prices and statements that describe Atico Mining Corporation's future plans, objectives or goals. There is a significant risk that actual results will vary, perhaps materially, from results projected depending on such factors as changes in general economic conditions and financial markets, changes in prices for silver and other metals, technological and operational hazards in Atico's mining and mine development activities, risks inherent in mineral exploration, uncertainties inherent in the estimation of mineral reserves, mineral resources, and metal recoveries, the timing and availability of financing, governmental and other approvals, political unrest or instability in countries where Atico is active, labour relations and other risk factors.

Dr. Garth Graves, P. Geo. and Dr. Michael Druecker, CPG, are the Qualified Persons for Atico, as defined by National Instrument 43-101. Dr. Graves and Mr. Druecker have ensured that the information contained in this presentation is an accurate summary of the original reports provided to Atico and has approved the scientific and technical content of this presentation.

NON-GAAP FINANCIAL MEASURES

Cash cost per pound of payable copper produced and cash cost per tonne of processed ore are key performance measures that management uses to monitor performance. In addition, cash costs are an industry standard method of comparing certain costs on a per unit basis; however, these do not have a standardized meaning and may differ from methods used by other companies with similar descriptions. Management believes that certain investors use these non-GAAP financial measures to evaluate the Company's performance. These performance measures have no meaning under IFRS and, therefore, amounts presented may not be comparable to similar data presented by other mining companies.

BUILDING ON SUCCESS



Proven building blocks to increase shareholder value

STRATEGY

Build a leading mid-tier producer through organic growth and disciplined acquisitions, focused on high margin operations in Latin America.

M&A OPPORTUNITIES



- Acquire small to medium scale advanced-stage projects
- Potential to be a high margin mine
- Stable jurisdictions

EFFECTIVE LEADERSHIP



- Successful track record creating shareholder value
- Industry expertise and extensive regional network in Latin America

OPERATING MINE AND GROWTH POTENTIAL



- 90% ownership of producing mine and surrounding claims
- El Roble has mined high grade Cu-Au material for over 30 years
- Developing the La Plata high grade Cu-Au, completing the feasibly study and advancing permitting

CORPORATE OVERVIEW



Tight share structure

TSX.V: ATY | OTCQX: ATCMF

RECENT TRADING

CLOSING PRICE (01/05/2024)

\$0.21

52-WEEK RANGE

\$0.09 - \$0.27

AVERAGE DAILY VOLUME (3MO)

52K

CAPITAL STRUCTURE

SHARES OUTSTANDING

121 M

OPTIONS OUTSTANDING

9.9 M

FULLY DILUTED

131 M

LIQUIDITY(\$USD)(Q4 2023)

ADJ. WORKING CAPITAL*

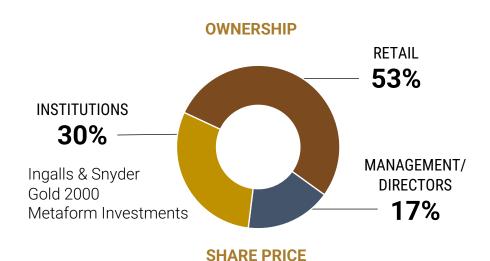
~\$8.0 M

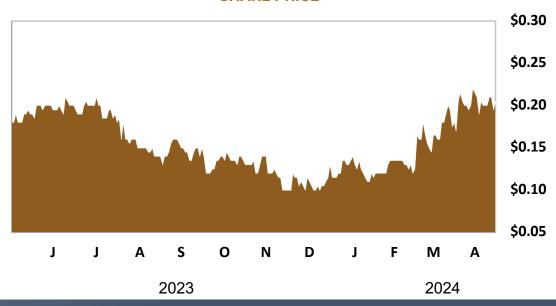
AVAILABLE CREDIT

\$3.1 M

CASH

\$8.3 M





^{*} Note: Working capital reported in Q4 2023 of -\$2.1M was due to inclusion of Trafigura debt which is currently being renegotiated.

PROJECT LOCATIONS

Assets with organic growth potential

EL ROBLE MINE | COLOMBIA

COPPER-GOLD MINE

LA PLATA PROJECT | ECUADOR

GOLD-COPPER-ZINC-SILVER VMS PROJECT

- Operating Mine
- Development Project



EL ROBLE MINE, COLOMBIA



Flagship asset with organic growth potential



LOCATION

Carmen de Atrato,

Colombia



OPERATIONAL CAPACITY
1,000 tpd
underground mine



OWNERSHIP 90%



PRODUCTION

Cu: ~13 Mlb /year Au: ~11,000 oz /year



PROPERTY 6,355 hectares, Mafic-type VMS



C1 CASH COST (\$US)¹

~\$2.00



PROCESSING
Standard grinding,
milling and flotation
circuit



RESERVES
~3.0 years



Note 1:. Please see "Non-GAAP Financial Measures". C1 cash cost per pound of payable copper produced net of by-product credits and selling costs. Note 2: Life of mine based on resource update report with an effective date of March 12 2024.

FINANCIAL PERFORMANCE

Trailing 4 reported quarters (Q1 to Q4 2023)

Financial Highlights

**CASH FLOW FROM OPS \$9.7M

AISC \$2.87/lbs

**FREE CASH FLOW \$8.8M

*AISC MARGIN 37%

*Margin is based on a realized prices of \$3.93/lbs Cu and \$1,952/oz Au and AISC. All figures expressed in \$USD.

**FCF is calculated biased on cash flow from operations before changes in working capital net of sustaining capital expenditures.

Operational Highlights

PRODUCTION

13M lbs Cu & 10.0K oz Au

C1 COST

#Atico

\$2.04/lbs

RESERVES

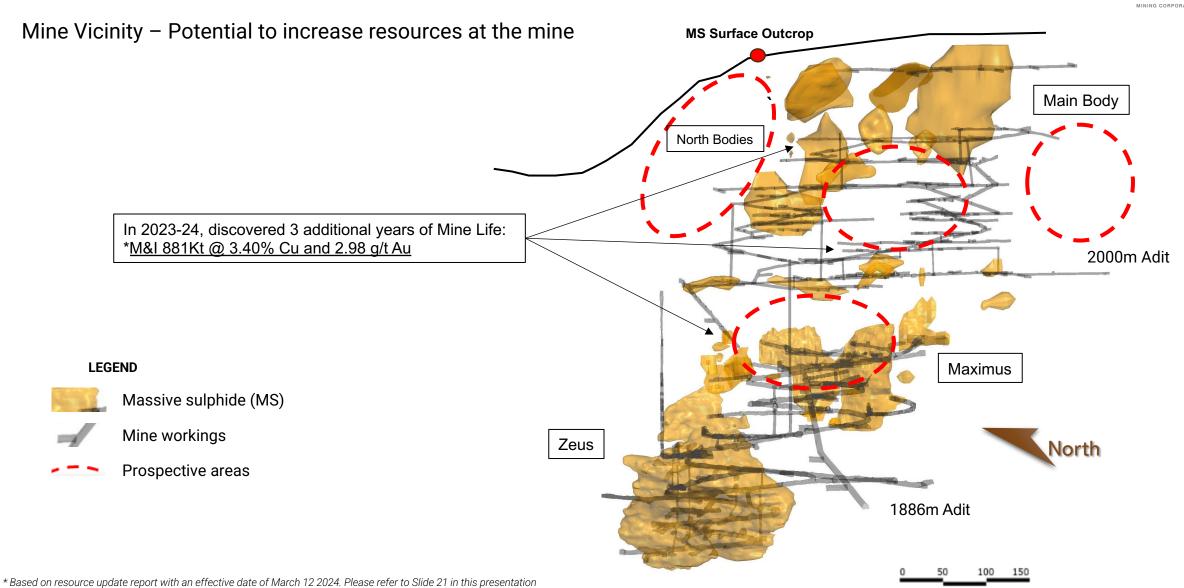
~3.0 Years

THROUGHPUT **279K Tonnes**



EXPLORATION



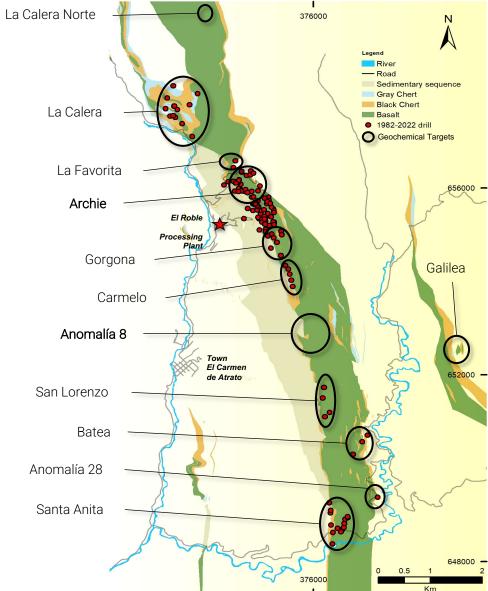


EXPLORATION

Regional – Potential to find additional VMS Mineralization

- 6,355 contiguous hectare property with intermittent exploration.
- Atico has identified over 21 perspective drill target areas.
- 2024 regional drill program will focus on the 2km trend encompassing the El Roble mine along with distal targets
- Drill program budget is set at 6,500 meters.
- Potential for more targets to be discovered during district exploration of the heavily vegetated terrain.





LA PLATA, ECUADOR



Atico's next development stage project



Near Quito, Ecuador



PROPERTY
2,300 hectare land package,
Mafic-type VMS



EXPLORATION9 priority exploration targets




OWNERSHIP 100%



COMMODITIES Au, Cu, Zn, Ag



DEVELOPMENT STAGE
Planned 850 tpd underground mine



LA PLATA GOLD-COPPER-ZINC-SILVER VMS PROJECT



Ecuador - an emerging jurisdiction

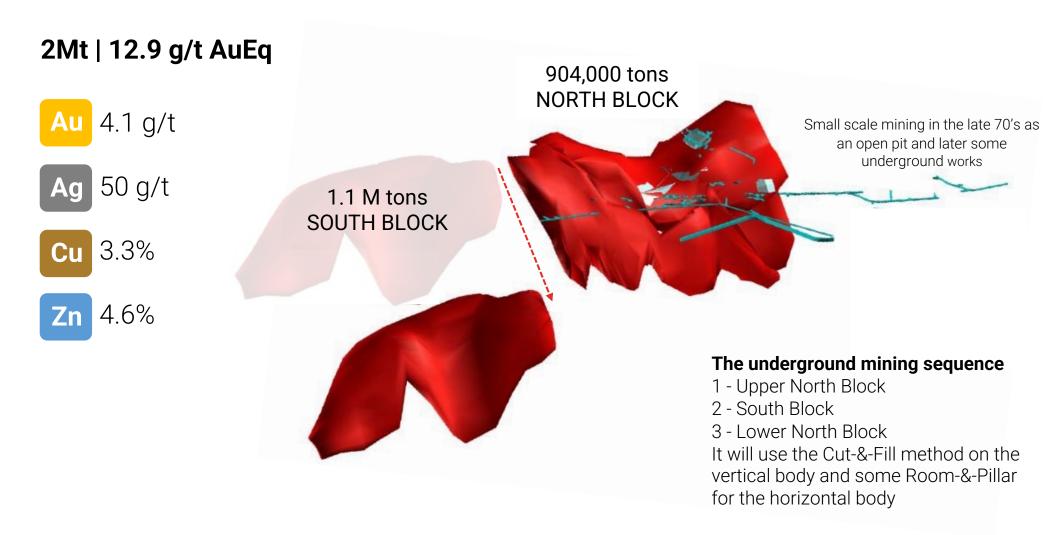
- New Ecuadorian Government has begun the year with a favorable stance towards the mining industry
- The Government signed an investment agreement with Atico totaling up to \$US157 million
- Mining industry has quickly developed into an important contributor to the country's GDP
- Oil producing country, part of OPEC
- Hydroelectric power available at low cost



LA PLATA VMS PROJECT, ECUADOR



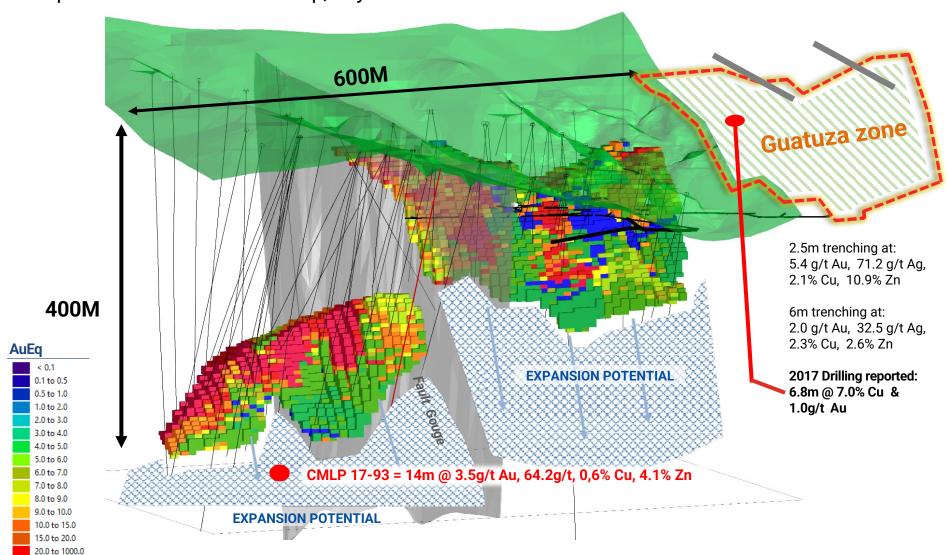
High grade precious and base metals project



LA PLATA PERSPECTIVE LONG SECTION

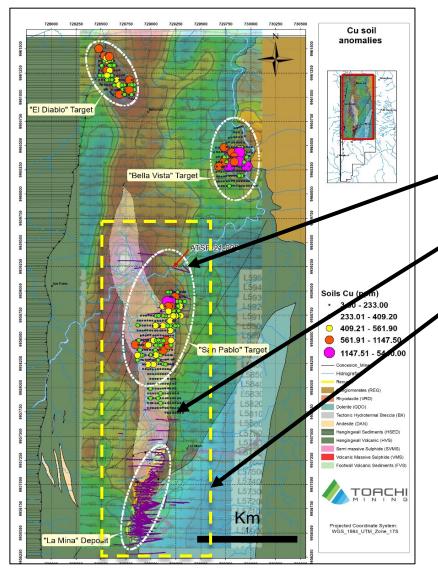


High grade intercept to the north and down dip, beyond current resources



SIGNIFICANT EXPLORATION POTENTIAL





- VMS deposits tend to form in clusters which reinforces the prospect of further nearby deposits
- +9 km of favorable geology along strike
- Q. Romero: Drilled in 1965 1967 by Dr. Duncan R. Derry (Canadian Mining Hall of Fame) 22m at 1.8% Cu
- Guatuza target 150 m N of La Plata with intersection of:
 6.8m at 7.0% Cu & 1.0g/t Au
- Resource of 1.9M tons @ 13 g/t AuEq
- Potential deposit extensions at depth and to the north
- Numerous defined Au-Cu-Ag-Zn exploration targets
- Regional targets defined by coincident geology, geochemistry, geophysics and surface mineralization
- 2021-22 Reginal exploration drill program intercepted new mineralization at both Guatuza North and San Pablo target areas – Follow-up program planned for 2024

MINING RESPONSIBLY













INVESTMENT HIGHLIGHTS



Proven team of mine developers and mine operators

Industry expertise and Regional network

In production and generating cash flow at El Roble mine

Focused on developing and operating high margin mid-sized Cu-Au deposits

Underexplored

Upside at La Plata and El Roble mine's underexplored large land packages with multiple geochemical and geophysical VMS anomalies




CORPORATE DEVELOPMENT Igor Dutina idutina@aticomining.com

CORPORATE OFFICE

Suite 501 – 543 Granville St. Vancouver BC V6C 1X8 T: +1.604.633.9022

TSX-V: **ATY** | OTCQX: **ATCMF aticomining.com**





THE RIGHT TIME IN ECUADOR

Ecuador aims to **Significantly mining value to GDP**

Significant public infrastructure investment in **airports, roads, and ports**

Policy shift towards increasing foreign investment

Fiscal stability contracts

Enhanced exploration regulation allows expedited permits for "Scout Drilling"

Elimination of Windfall Tax, removing import tariffs on mining products

Mines and Money London in November 2017 "Best Country Award"

VAT refund and accelerated depreciation

EL ROBLE RESOURCE ESTIMATE



					Contained Metal					
	Tonnes (000)	CuEq (%)	Cu (%)	Au (g/t)	Cu Lbs (000)	Au oz (000)				
Proven + Probable Reserves										
	828	3.47	2.49	2.20	41,997	36				
Measured + Indicated Resources										
	881	4.69	3.40	2.98	66,032	85				

Note

- Mineral Resources and Mineral Reserves are as defined by CIM definition Standards on Mineral Resources and Mineral Reserves 2014.
- 2. Mineral Resources and Mineral Reserves are estimated provided above have an effective date of March 12th 2024. The Mineral Resource estimates and the Mineral Reserve estimates were prepared by the Company's Internal QPs, who have the appropriate relevant qualifications, and experience in resource mineral estimation and reserves mineral estimation.
- 3. The Mineral Reserves were estimated from the M&I portions of the Mineral Resource estimates. Inferred Mineral Resources were not considered to be converted into Mineral Reserve estimates.
- 4. Mineral Reserves are reported using an NSR breakeven cut-off value of 130.11 USD/t (basis 2023 cost) this value is considered for the Zeus, A, B, D, D2, Afrodita and Rosario ore bodies and using an NSR breakeven cut-off value of 74.43 USD/t is considered for the Maximus, Maximus Sur, Perseo, Goliath ore bodies.
- 5. Mineral Resources are reported using an NSR cut-off grade value of US\$51.05/t, this value is considered for the Maximus, Maximus Sur and Perseo deposits. And using an NSR cut-off grade of US\$72.59/t for A, B, D, D2, Afrodita, Rosario and Principal ore body.
- 6. Metal prices used were US\$1,991.00/troy ounce Au and US\$ 4.12/t Cu.
- 7. Metallurgical recoveries have been considered based on historical results as of 2023. For the mine designated as low zone (Zeus, Maximus, Maximus South, Goliath and Perseus ore bodies) Cu recovery is 91.67% and Au recovery is 59.74%. For the mine designated as high zone (Principal, A, B, D, D2, Afrodita and Rosario orebodies) Cu is 93% and Au is 63%.
- 8. Metal payable recovery used 92.40% for gold and 94.03% for copper (2023 commercialization basis).
- 9. The average density for the ore-body was designated as follows; Goliath = 3.34t/m3, Maximus = 3.50t/m3, Maximus Sur = 3.26t/m3, Zeus = 3.53t/m3 and Perseo = 3.35t/m3. for A, B, D, D2, Afrodita, Rosario and Principal ore body the density was estimated using IDW.
- 10. Mineral Resources, as reported, are undiluted.
- 11. Mineral Resources are reported to 0.87% CuEq cut-off for ore-body Zeus. 0.61% CuEq cut-off for ore-bodies Goliath, Maximus, Maximus Sur and Perseo. 0.86% CuEq cut-off for ore-bodies A, B, D, D2, Afrodita, Rosario and Cuerpo Principal.
- 12. CuEq for each block was calculated by multiplying one tonne of mass of each block-by-block grade for both Au and Cu by their average recovery, metal payable recovery and metal price. If the block was higher than CuEq cut-off, the block is included in the estimate (resource or reserve estimate as appropriate).
- 13. CuEq is estimated considering metal price assumptions, metallurgical recovery for the corresponding mineral type/mineral process and the metal payable of the selling contract. (a) The AgEq grade formula used was: CuEq Grade + Cu Grade + Au Grade * (Au Recovery * Au Payable * Au Price) / (Cu Recovery * Cu Payable * Cu Price). (b) Metal prices considered for Mineral Reserve estimates were US\$4.12/lb Cu and US\$1,991/oz Au for all sites. (c) Other key assumptions and parameters include: metallurgical recoveries; metal payable terms; direct mining costs, processing costs, and 6&A costs.
- 14. Modifying factors for conversion of resources to reserves included consideration for planned dilution which is based on spatial and geotechnical aspects of the designed stopes and economic zones, additional dilution consideration due to unplanned events, materials handling and other operating aspects, and mining recovery factors. Mineable shapes were used as geometric constraints.
- 15. Mineral Resources are not Mineral Reserves and do not have demonstrated economic viability.
- 16. There is no certainty that all or any part of the Mineral Resources estimated will be converted into Mineral Reserves.
- 17. There are no known political, environmental or other risks that could materially affect the development and mining of the Mineral Reserves in the El Roble mine;
- 8. Figures in the table are rounded to reflect estimate precision; small differences are not regarded as material to the estimates;
- 19. Reserves are estimated based on mining material that can be mined, processed and smelted.

LA PLATA VMS



Unique Inferred Mineral Resource Estimate

La Plata VMS – Updated Inferred Mineral Resource Estimate as of March 31st, 2019 Ordinary Kriging Estimate

Cut Off AuEq gt/t	Mt	AuEq (g/t)	Au (g/t)	Ag (g/t)	Cu (%)	Pb (%)	Zn (%)	AuEq (koz)	Au (koz)	Ag (koz)	Cu (Kt)	Pb (Kt)	Zn (Kt)
0	2,553	10.0	3.2	39.8	2.5	0.5	3.5	820	263	3,264	65	13	90
1	2,528	10.1	3.2	40.1	2.6	0.5	3.6	820	263	3,262	65	13	90
2	2,373	10.6	3.4	42.4	2.7	0.5	3.8	812	260	3,238	64	13	89
3	2,055	11.9	3.8	46.9	3.0	0.6	4.2	787	251	3,097	62	12	87
4	1,846	12.9	4.1	50.0	3.3	0.6	4.6	763	244	2,966	61	12	84
5	1,655	13.8	4.4	53.7	3.5	0.7	4.9	736	236	2,860	59	11	80
6	1,461	14.9	4.8	58.5	3.8	0.7	5.2	701	225	2,747	56	11	75
7	1,320	15.8	5.1	62.4	4.1	0.8	5.5	672	217	2,647	54	10	72
8	1,195	16.7	5.4	66.0	4.3	0.8	5.8	642	208	2,535	51	10	69
9	1,111	17.3	5.7	68.6	4.4	0.9	5.9	619	202	2,449	49	10	66
10	1,019	18.0	5.9	71.4	4.6	0.9	6.1	591	194	2,340	47	9	63

Note: 3 years trailing average (US) dollar metal prices Au US\$1,264/oz, Ag US\$16.64/oz, Cu US\$2.68/lb, Zn US\$1.21/lb

MANAGEMENT TEAM

Successful track record in Latin America





Fernando E. Ganoza B.Sc. Engineering, MBA

Chief Executive Officer and Director

Fernando is a Mining
Engineer with over 22
years of management
experience in Latin
America including key
roles in the development
of mines in Peru and
Mexico as Project
Manager and Country
Manager for Canadian
based producer Fortuna
Silver Mines.



Alain Bureau B.Sc. Professional Engineering

President

Alain has over 25 years of leadership in project management, operating in North and Latin America countries, gained through notable projects including mines in Peru, Chile, Mexico, Panama and Canada.



Matias Herrero CPA, CA

Chief Financial Officer

Matias is a chartered professional accountant, with 15 years of progressive senior level experience as a mining professional in various areas including finance, mergers and acquisitions, international arbitration, risk management and multi-jurisdictional public company reporting.



Jorge R. Ganoza B.Sc. Engineering

VP Operations and Director

Jorge has over 43 years experience in Latin American mining industry holding senior leading roles in the founding and development of private and public mining companies.



Igor DutinaBA Marketing Mgmt,
Economics

Corporate Development

Igor has an extensive background in Canadian, US and European capital markets, with more than 14 years of experience in the mineral exploration and mining industry, previously working with several publicly listed Companies.



Joseph A. Salas B.Sc. Geological Engineering

Sr. Exploration Manager

Joseph has over 25 years experience in exploration, mine geology, project evaluation and development with vast expertise in gold-copper and copper-molybdenum porphyries in Colombia and Peru.

DIRECTORS

Atico

Successful track record in Latin America



Luis D. Ganoza B.Sc. Engineering, MBA, M.Sc

Chairman of the Board

Luis holds the position of Chief Financial Officer in Fortuna Silver Mines Inc. and has over 25 years experience in the financial management of public mining companies.



Jonathan Goodman

Jonathan brings more

Director

than 30 years of diverse financial and technical experience and is well known in the Canadian and International mining industry. Mr. Goodman is also the Executive Chairman of Dundee Corporation, Director of Sabina Gold and Silver Corp.



Mario Szotlender

Director

Mario has over 30 years experience in the public and private investment community a co-founder of Fortuna Silver Mines and is also a Director of Radius Gold Inc. and Endeavour Silver Corp.



Fernando E. Ganoza B.Sc. Engineering, MBA

Chief Executive Officer and Director

Fernando is a Mining
Engineer with over 22
years of management
experience in Latin
America including key
roles in the development
of mines in Peru and
Mexico as Project
Manager and Country
Manager for Canadian
based producer Fortuna
Silver Mines.



Luis F. Sáenz

Director

Luis is a finance executive with over 25 years experience in mining finance and metals trading with a focus on Latin America.



Michael Winn

Director

Michael has over 30 years experience in the resource sector and is the President of Seabord Capital Corp. which provides investment analysis and financial services to companies operating in the energy and mining sectors.



Jorge R. Ganoza B.Sc. Engineering

VP Operations and Director

Jorge has over 43 years experience in Latin American mining industry holding senior leading roles in the founding and development of private and public mining companies.